
Name: _____ Date: ____

Activity 3

Correct Quiz Answers--Income Earned and Taxes Paid

Number of questions correct	Earnings	Taxes paid	Total earnings before taxes	Total taxes paid
1	5	0	5	0
2	5	0	10	0
3	5	1	15	1
4	5	1	20	2
5	5	1	25	3
6	5	1	30	4
7	5	1	35	5

1. Graph individual data points from above on the graph below, with the "Total Earnings Before Taxes" on the horizontal-axis and the "Total Taxes Paid" on the vertical-axis.



- 2. What is the equation of the line for domain values of 0 to 10? ______
- 3. What is the equation of the line for domain values greater than 10? _____
- 4. Knowing the same dollar amount was taken if a student got 3-7 correct what is the average tax ratio if you get 3 questions correct. How about 4? 5? 6? 7?

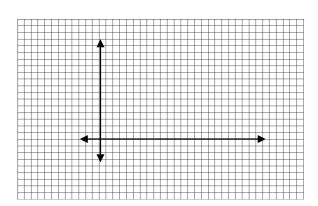
Activity 3 (continued)

5. Using the data below find the average tax ratio for each total earnings.

Total Earnings Before Taxes	Total Taxes Paid	Average tax ratio
5	0	
10	0	
15	1	
20	2	
25	3	
30	4	
35	5	

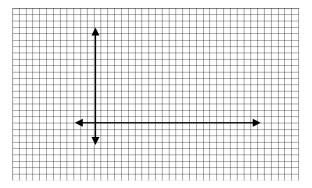
6. What is a progressive tax?

7. Create a graph of a progressive tax:



8. What is a regressive tax? _____

9. Create a graph of a regressive tax:



Name:	Date:	

Activity 3 (continued)

10. What is a proportional tax? _____

11. Create a graph of a proportional tax:

